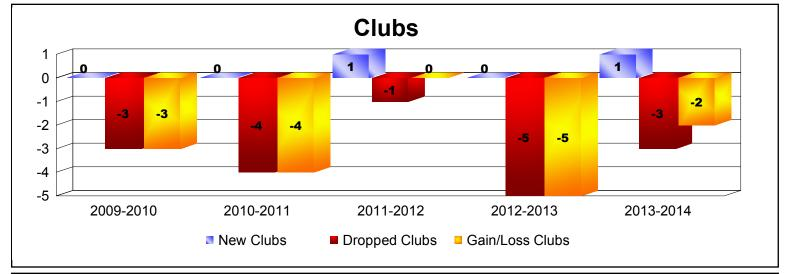
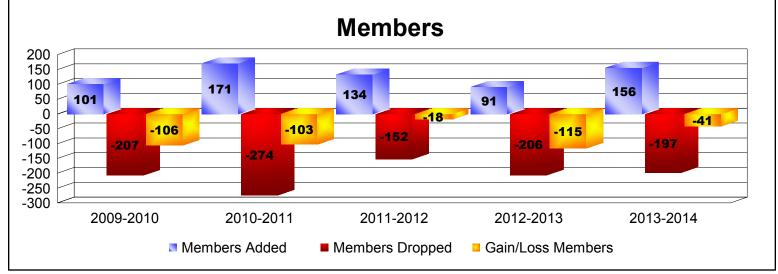
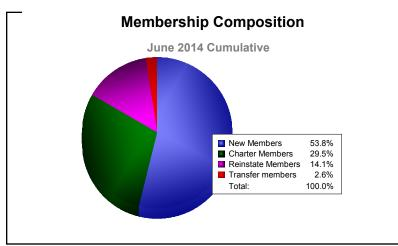
District 118 E

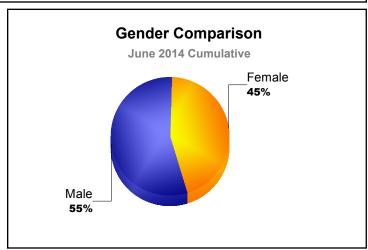
As of June 2014 Cumulative

Year	New Clubs	Dropped Clubs	Gain/ Loss Clubs	New Members	Charter Members	Reinstate Members	Transfer Members	Total Member Added	Total Members Dropped	Gain/ Loss Members
2009-2010	0	-3	-3	75	0	22	4	101	-207	-106
2010-2011	0	-4	-4	58	0	83	30	171	-274	-103
2011-2012	1	-1	0	74	36	14	10	134	-152	-18
2012-2013	0	-5	-5	55	4	21	11	91	-206	-115
2013-2014	1	-3	-2	84	46	22	4	156	-197	-41
Average	0	-3	-3	69	17	32	12	131	-207	-77









MBR0065 Page 1 of 1 9/2/2014 12:32:53PM